

208-480 Volt

JD60-04FT4MP

60 Hz / 1800 RPM

60 kWe / 60 kWe Standby / Prime

Ratings

	240V	208 V	240V	480 V	Multi-Voltage
Phase	1	3	3	3	3/1
PF	1.0	0.8	0.8	0.8	0.8 / 1.0
Hz	60	60	60	60	60
Generator Model	362CSL1604	361CSL1602	361CSL1602	361CSL1602	362CSL1604
Connection	12 LEAD ZIG-ZAG	12 LEAD WYE	12 LEAD DELTA	12 LEAD WYE	12 LEAD CONFIGURABLE
Standby					
kWe	60	60	60	60	60
AMPS	250	208	181	90	250/208/181/90
Temp Rise	105°C / 40°C	105°C / 40°C	105°C / 40°C	105°C / 40°C	105°C / 40°C
Prime					
kWe	60	60	60	60	60
AMPS	250	208	181	90	250/208/181/90
Temp Rise	105°C / 40°C	105°C / 40°C	105°C / 40°C	105°C / 40°C	105°C / 40°C

Standard Equipment

Engine

- ▶ Radiator Cooled Unit Mounted (50°C)
- ▶ Blower Fan & Fan Drive
- ▶ Starter & Alternator
- ▶ Oil Pump & Filter
- ▶ Oil Drain Extension w/Valve
- ▶ Governor Electronic Isochronous
- ▶ 12V Battery System & Cables
- ► Air Cleaner (Dry Single Stage)
- ▶ Flexible Fuel Connector
- ► EPA Certified Tier 4 Final
- ▶ SCR & DOC Exhaust Catalysts

Generator

- ▶ Brushless Single Bearing
- ► Automatic Voltage Regulator
- ▶ ± .25% Voltage Regulation
- ▶ 4 Pole, Rotating Field
- ▶ 105°C Standby Temperature Rise
- ▶ 105°C Prime Temperature Rise
- ▶ 100% of Rated Load One Step
- ▶ 5% Maximum Harmonic Content
- NEMA MG 1, IEEE and ANSI Standards Compliance for Temperature Rise

Additional

- ▶ Single Source Supplier
- ▶ Microprocessor Based Digital Control
- ▶ Control Panel Mounted in NEMA 12 Enclosure
- ▶ Base Formed Steel
- ▶ Level 3 Enclosure
- ▶ Trailer with Integrated Fuel Tank
- ▶ Main Line Circuit Breaker Mounted & Wired
- ▶ SCR / DOC Catalysts / Slencer Mounted
- ▶ Battery Charger 12V 6 Amp
- ► Jacket Water Heater -20°F 1500W 120V w/Isolation Valves
- ▶ Vibration Isolation Mounts
- ▶ 2YR / 2000HR Standby Warranty
- ▶ 1YR / 1500HR Prime Warranty
- ▶ Standard Color White

JD60-04FT4MP 1 of 4

60 kWe / 60 kWe



Application Data

Engine			
Manufacturer:	John Deere	Displacement - Cu. In. (lit):	275 (4.51)
Model:	4045HFG04	Bore - in. (cm) x Stroke - in. (cm):	4.20 (10.6) x 5.00 (12.7)
Type:	4-Cycle	Compression Ratio:	17.0:1
Aspiration:	Turbo Charged, CAC	Rated RPM:	1800
Cylinder Arrangement:	4 Cylinder Inline	Max HP Stby (kWm):	133 (99.2)

Exhaust System	Standby	Prime
Gas Temp. (Stack): °F (°C)	910 (488)	910 (488
Gas Volume at Stack Temp: CFM (m³/min)	533 (15.1)	533 (15.1
Maximum Allowable Exhaust Restriction (Post Catalysts): in. H ₂ O (kPa)	20.0 (5.00)	20.0 (5.00
Cooling System		
Ambient Capacity of Radiator: °F (°C)	122 (50.0)	122 (50.0
Maximum Allowable Static Pressure on Rad. Exhaust: in. H ₂ O (kPa)	0.50 (0.12)	0.50 (0.12
Water Pump Flow Rate: GPM (lit/min)	65.0 (245)	65.0 (245
Heat Rejection to Coolant: BTUM (kW)	3,529 (61.8)	3,529 (61.8
Heat Rejection to CAC: BTUM (kW)	740 (13.0)	740 (13.0
Heat Radiated to Ambient: BTUM (kW)	768 (13.4)	768 (13.4
Air Requirements		
Aspirating: CFM (m³/min)	226 (6.40)	226 (6.40
Air Flow Required for Rad. Cooled Unit: CFM (m³/min)	9,717 (275)	9,717 (275
Air Flow Required for Heat Exchanger/Rem. Rad. CFM (m³/min)	Consult Factory For Remote Cooled Applications	
Fuel Consumption		
At 100% of Power Rating: gal/hr (lit/hr)	4.61 (17.5)	4.61 (17.5
At 75% of Power Rating: gal/hr (lit/hr)	3.71 (14.0)	3.71 (14.0
At 50% of Power Rating: gal/hr (lit/hr)	2.58 (9.77)	2.58 (9.77
DEF Consumption (% of fuel consumption)	± 4.30%	± 4.30%
Fluids Capacity		
Total Oil System: gal (lit)	3.88 (14.7)	3.88 (14.7
Engine Jacket Water Capacity: gal (lit)	2.25 (8.50)	2.25 (8.50
System Coolant Capacity: gal (lit)	6.75 (25.6)	6.75 (25.6
DEF Tank Capacity: gal (lit)	3.80 (14.3)	3.80 (14.3

JD60-04FT4MP 2 of 4

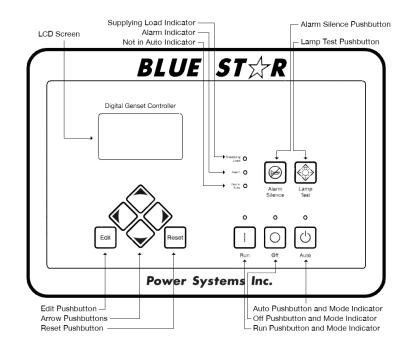
60 kWe / 60 kWe



DGC-2020 Control Panel

Standard Features

- ▶ Digital Metering
- ▶ Engine Parameters
- ▶ Generator Protection Functions
- ▶ Engine Protection
- ▶ CAN Bus ECU Communications
- ▶ Windows-Based Software
- ▶ Multilingual Capability
- ▶ Remote Communications to RDP-110 Remote Annunciator
- ▶ 16 Programmable Contact Inputs
- ▶ Up to 15 Contact Outputs (7 standard)
- ▶ UL Recognized, CSA Certified, CE Approved
- ▶ Event Recording
- ▶ IP 54 Front Panel Rating with Integrated Gasket
- ▶ NFPA 110 Level 1 Compatible



Convenience Panel

- ▶ 2-50A 125/250VAC 3P4W Twist Lock Non-Nema CS6369
- ▶ 1-30A 125/250VAC 3P4W Twist Lock Nema L14-30R
- ▶ 2-20A 120VAC Duplex GFCI Nema 5-20R
- ▶ Thumb Screw Terminals for 2-Wire Remote Start
- ▶ 15A 120VAC Male Receptacle for Jacket Water Heater and Battery Charger Shore Power Connection
- ▶ 5-400A Rated Female Cam Style Locking Receptacles for Load Connection

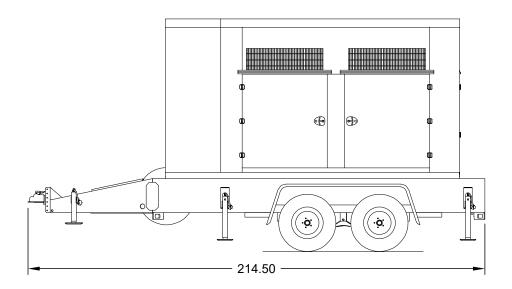
Drawings based on standard open power 480 volt standby generator. Lengths may vary with other voltages. Subject to change without notice. Sound data as measured at 23 feet (7 meters) in accordance with ISO 8528-10 at standby rating.

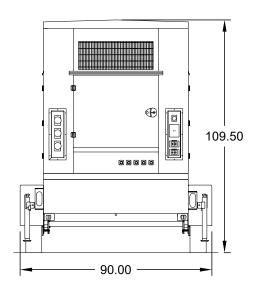
JD60-04FT4MP 3 of 4

60 kWe / 60 kWe



Dimensions





All specification sheet dimensions are represented in inches.

All enclosures and fuel tanks are based on the standard standby unit configuration. Any deviation can change dimensions. Materials and specifications subject to change without notice.



Blue Star Power Systems, Inc.

2250 Carlson Drive
North Mankato, Minnesota 56003
Phone + 1 507 345 1776
bluestarps.com
quote.bluestarps.com
sales@bluestarps.com

JD60-04FT4MP

Distributed By: