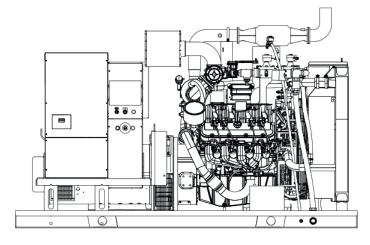
# HNI-125

HIPONE



#### 60Hz STANDBY POWER RATINGS

### 125kW/60Hz/1800RPM



A YANMAR COMPANY

VOLTAGE VAC	120/240V	120/208V	139/240V	277/480V	347/600V**
RATING	Standby	Standby	Standby	Standby	Standby
PHASE	1	3	3	3	3
PF	1.0	0.8	0.8	0.8	0.8
HZ	60	60	60	60	60
KW	125	125	125	125	125
KVA	125	156	156	156	156
AMPS	521	434	376	188	151

## Description

HIPOWER<sup>®</sup> Heavy Duty Industrial generators are an efficient, reliable and versatile source of back-up electrical power that have been designed to operate in the most extreme working conditions. All HIPOWER<sup>®</sup> Heavy Duty Industrial generators combine an innovative design and the use of high quality materials that provide the user with the most dependable power that can be relied on for non-stop power with easy to operate controls.

Powered by a radiator-cooled, industrial PSI Spark Ignited engine that meets current Environmental Protection Agency (EPA) exhaust emission regulations, driving a single bearing, four-pole, three-phase alternator, with IP23 protection. The Emergency Power kVA rating is given with a 125 degree °C alternator winding temperature rise.

# HIPOWER<sup>®</sup> Features and Benefits

**PSI Engine:** Spark Ignited Engine: Long-life, heavy-duty, 4-cycle, direct injection engine for economy of operation and maximum reliability and durability. Capable of full rated load acceptance in one step.

Cooling: Radiator with belt driven pusher fan.

Air Filter: Heavy-duty replaceable element air-cleaner.

Alternator: Single bearing, rotating field, self-excited, self-ventilated, 12-wire reconnectable, 60Hz brushless alternator with Class H insulation. Automatic voltage regulator (AVR) providing close voltage regulation and skVA starting capability for electric motor loads.

# HIPOWER<sup>®</sup> Features and Benefits

**Enclosure:** Fully sound attenuated enclosure, manufactured using 7-gauge steel and thicker for the base; 12-gauge and 14-gauge for the enclosure, Interpon

A4700 primer, in combination with Interpon 600 series coatings, are designed for exterior exposure and offers excellent light and weather resistance exceeding 1400hr salt spray test. A 1" thick layer of durable sound insulating, oil and fire resistant foam material is installed all around the inside of the enclosure to allow high-pressure water cleaning. Vertical air discharge for quiet operation. Wide steel lockable access doors with rubber seals, easy access for maintenance and service activities, lift off Die Cast Zinc hinges textured black powder coat and corrosion resistant hardware and fasteners.

Exhaust: Effective low noise, steel catalytic converter with rain cap.

**Controls:** Digital control panel with manual and automatic start and stop features. Many programmable automatic functions for local and remote controls with LED lights, tamper proof engine hour recorder.

**Certification:** Generator set is UL 2200 Listed and CSA certified and meets ISO 8528-5.

HIMOINSA POWER SYSTEMS, INC.

Codes and Standards Compliances used where applicable







# APPLICATION DATA

ENGINE SPECIFICATION		LUBRICATION SYSTEM	
Manufacturer	PSI Heavy Duty	Oil pan capacity - qts (L)	8 (7.57)
Model	8.8LT	Oil pan capacity with filter - qts (L)	8 (7.57)
EPA certified	Yes	Oil cooler	Liquid
Crankshaft speed	1,800 rpm	Recommended lubricating oil grade	SAE 5W-30 API RATING OF SM OR NEWER
Туре	LPG/NG fueled, 4-stroke	Oil consumption at full load	n/a
Igniton	Spark Plug	Oil pressure – psi (kPA)	56 (386)
Aspiration	Turbocharged	ENGINE ELECTRICAL SYSTEM	
Number of Cylinders	8	Starting motor voltage	12 volt
Cylinder arrangement	V-Type	Cold Cranking Amps - minimum	N/A
Displacement CID (liters)	535 (8.8)	Battery charging Alternator	60 Amp
Bore and Stroke ins (mm)	4.35 x 4.5 (110.5 x 114.3)	Battery capacity	650CCA 850CA 115RC GROUP SIZE 24F
Nominal power	197.32 hp		
Cooling	Liquid		
Governor	Electronic		
Governor Regulation Class	ISO 8528 Part 1 Class G1		
Frequency Regulation	Isochronous		
Starting motor & alternator	12 Volt		
Compression ratio	10.1:1		
Air cleaner type	Dry, replacable cartridge		
ALTERNATOR SPECIFICATION			
Manufacturer	STAMFORD		
Model 120/240V Single phase	UCI274F		
Model 120/208V Three phase	UCI274F		
Model 277/480V Three phase	UCI274E		
Model 347/600V Three phase	UCI274E		
Alternator Type	Four pole, rotating field		
Excitation System	Brushless. PMG-excited		
Power factor	1.0/0.8		
Number of leads	12 leads, reconnectable		
Stator Pitch	2/3		
Insulation	Class H		
Windings – Temperature Rise	Class H (125/40° C)		
Enclosure (IEC-34-S)	IP23		
Bearing	Single, sealed		
Coupling	Flexible disc		
Amortisseur windings	Full		
Voltage regulation – no load to full load with MX341 AVR	± 1%		
TIF	<50		
Radio Frequency Emissions compliance	Meets requirements of most inc	dustrial and commercial applications	
Line harmonics	5% maximum		







#### HNI-125 - <mark>125 Kw</mark>

#### Heavy Duty Industrial

#### STANDARD FEATURES



Enclosure (If selected)	Engine System	Fuel System
Rust-Proof Fastener with Nylon Was- hers Protect Finish	Oil Drain Extension	
High Performance Sound-Absorbing Material (L1)	Air Cleaner	
Gasketed Doors	Fan Guard	Generator set
Air Discharge Hoods for Radia- tors-Upwards Pointing	Factory Filled Oil	2 Year/2000 hours Limited Warranty
Lift Off Door Hinges	Battery Charging Alternator	Separation of Circuits – Multiple Breakers (load center)
Stainless Steel Lockable Handles	Alternator Systems	Separation of Circuits – High / Low Voltage
Textured Polyester Powder Coat	12 Leads (3-Phase, Non 600V)	Internal Genset Vibration Isolation
Cooling System	Class H Insulation Material	Wrapped Exhaust Piping
Factory-Installed Radiator	Vented Rotor	Standard Factory Testing
Radiator Drain Extension	2/3 Pitch	Emergency Stop
50/50 Ethylene Glycol Antifreeze	Full Load Capacity Alternator	
Electrical Systems	Protective Thermal Switch	
Battery Cables and Battery Tray	Permanent Magnet Excitation	
Batteries	Skewed Stator	
	PMG with MX341	

# CONTROL SYSTEM



#### **DSE7410 MKII**

- Charge alternator failure alarm
- 4-Line back-lit LCD text display
- Front panel editing with PIN protection
- Customisable status screens
- Power save mode
- 11 configurable inputs
- 8 configurable outputs
- Flexible sensor inputs
- Configurable timers and alarms
- 3 configurable maintenance alarms
- Multiple date and time scheduler
- Configurable event log (250)

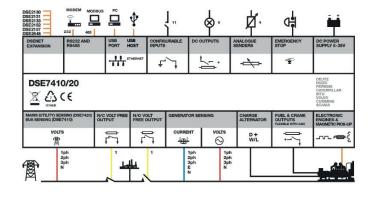
- "Protections disabled" feature
- kW protection
- Reverse power (kW) protection
- LED and LCD alarm indication
- Power monitoring (kWh, kVAr, kVAh, kVArh)
- Load switching (load shedding and dummy load outputs)
- Independent Earth Fault trip
- Fuel usage monitor and low fuel alarms
- Configurable display languages
- User selectable simultaneous RS232, RS485 & Ethernet communications
- MODBUS RTU & TCP support

- Configurable MODBUS pages
- Fully configurable via DSE
- Configuration Suite PC software
- Data logging to assist with fault finding
- PLC editor allows user configurable

funcions to meet specific application

requirements

- License-free PC software
- Multiple date and time scheduler
- DSENet® expansion compatible



# **CONFIGURABLE OPTIONS**



Extended Warranty

ENCLOSURE	ENGINE SYSTEM	ELECTRICAL SYSTEM
Open Skid	Oil heater	Battery Warmer
Weather Enclosure	120V-1ph Water Jacket Heater (with Isolation Valves)	10A Battery Charger
Level 1 Sound attenuated	Oil Level Makeup	5A Battery Charger
Level 2 Sound attenuated		10 Positions Load Center (100Amps)
ALTERNATOR SYSTEM		Remote ESTOP with N3R break glass
Tropical coating	CIRCUIT BREAKER OPTIONS	120V GFCI receptacle
Anti-condensation heater	Thermal-Magnetic trip 80% and 100% rated	10A Relay common alarm
Alternator upsizing	LS/I Electronic trip 80% and 100% rated	10A Run Relay
Rheostat	LSI Electronic trip 80% and 100% rated	8 LED Remote Anounciator on Surface mounted Box
MX321 AVR	LSIG Electronic trip 80% and 100% rated	16 LED Remote Anounciator on Surface mounted Box
	Shunt trip	24 LED Remote Anounciator on Surface mounted Box
	Auxiliary Contacts for Main and Secondary Break	er
	Second Main Line Circuit Breaker	GENERATOR SET
	Mechanical Lugs	Extended Factory Load Testing

## ENGINEERED OPTIONS

ENCLOSURE	ENGINE SYSTEM	ELECTRICAL SYSTEM
	Fluid Containment Pan	AC/DC Enclosure Lighting Kit with Timer
		Enclosure Heater
		240V Twist lock receptacle
CIRCUIT BREAKER OPTIONS	CONTROL SYSTEM	GEWERATOR SET
Third Main Line Circuit Breaker	Spare inputs (x4) / output (x4)	Special Testing
	DSE2130 - DSENet Input Expansion Module	Battery Box
	DSE2157 - DSENet Output Expansion Module	
	DSE855 - DSENet USB to Ethernet ModBusTCP/IP Communication Module	
	DSE892 - DSENet USB to Ethernet ModBus TCP/ IP - SNMP Comm. Module	-
	DSE2520 - Remote Display Module	_



AEM

**B**VQi

(ANSI

### HNI-125 - <mark>125 Kw</mark>

#### Heavy Duty Industrial



# **OPERATING DATA**

FUEL SYSTEM	
Fuel type	Natural Gas
Fuel supply line - inlet	1-1/4" NPTF (NG)
Natural gas fuel supply pressure	NG (7-11" WC)

FUEL CONSUMPTION - NATURAL GAS (Measured at genset fuel inlet, downstream of any dry fuel or filter accessories)	m3/h	ft3/h	BTU/h
100% load	43.1	1520	1,520,000
75% load	32.3	1140	1,140,000
50% load	21.5	760	760,000
25% load	10.8	380	380,000
FUEL CONSUMPTION - LPG (Measured at genset fuel inlet, downstream of any dry fuel or filter accessories)	lb/h	gal/h	BTU/h
100% load			
75% load			
50% load			

25% load

COOLING SYSTEM		
Engine cooling air flow	cfm (m³/min)	13,000 (369)
Alternator cooling flow	cfm (m³/min)	1,308 (37)
Combustion air flow	cfm (m³/min)	316 (9)
Total cooling air flow (engine+alternator+combustion)	cfm (m³/min)	14,624 (415)
Total cooling capacity	US gallons (liters)	3.63 (13.7)
Max, Ambient Operating Temperature	°F (°C)	120(50)

EXHAUST		
Maximum allowable back pressure	inH20(kPa)	3(10.2)
Exhaust Volumetric Flow Rated @ Rated Power 1350° F	cfm (m³/min)	1017.9 (28.82)

## Starting Capabilities (sKVA)

	240V			480V			208/240V				600V									
	10%	15%	20%	25%	30%	10%	15%	20%	25%	30%	10%	15%	20%	25%	30%	10%	15%	20%	25%	30%
Standard	85	135	190	250	325	115	180	260	345	440	105	165	230	310	400	120	185	260	350	450
Upsized	100	165	230	305	390	135	215	305	405	520	170	260	380	500	640	125	200	285	380	485

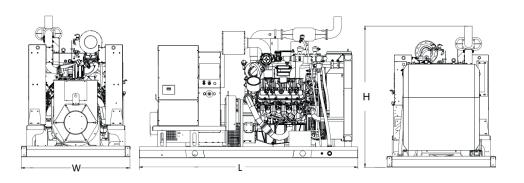
# Circuit Breaker

	120/240V	277/480V	120/208V	120/240V	347/600V
Make and model	ABB XT5N- 600TW	ABB XT3NU3200AFJ	ABB XT5N600TW	ABB XT5N400TW	ABB XT3NU3150AFJ
Amps	600 A	200A	600 A	400 A	150 A

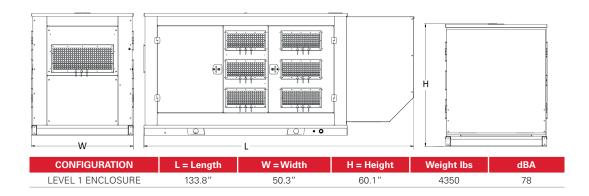
Codes and Standards Compliances used where applicable

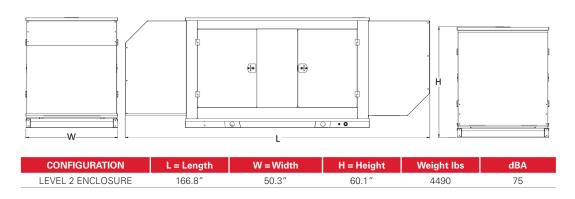






CONFIGURATION	L = Length	W = Width	H = Height	Weight Ibs	dBA
OPEN SET	100.7″	50.3″	64.7″	3430	TBD





\* All measurements are approximate and for estimation purposes only. Weights are without fuel tank. Sound levels measured at 23ft (7m) and does not account for ambient site conditions.



Conforms to UL STD 2200 Certified to CSA STD C22.2#100 Certified to CSA STD C22.2#14

#### HIMOINSA POWER SYSTEMS, INC.

16600 South Theden Street, Olathe, KS 66062 Tel: 913 495 5557 | Fax: 913 495 5575 | **www. hipowersystems.com**  REV-02

Codes and Standards Compliances used where applicable

