







250kW/60Hz/1800RPM













60Hz STANDBY POWER RATINGS

Model	Rating	Phase	Voltage	PF	HZ	KW	KVA	AMPS	SKVA @ 30% Voltage Dip
HDA-250F M6	Standby	1Ph	120/240	1.0	60	250	250	1042	900
HDA-250F T6	Standby	3Ph	347/600	0.8	60	250	312	301	925

Description

HIPOWER® Heavy Duty Agriculture™ generators are an efficient, reliable and versatile source of back-up electrical power that have been designed to operate in the most extreme working conditions. All HIPOWER® Heavy Duty Agriculture™ generators combine an innovative design and the use of high quality materials that provide the user with the most dependable power that you can rely on for non-stop power with easy to operate controls. Powered by a radiator-cooled, industrial FPT Diesel engine, which meets current Environmental Protection Agency (EPA) TIER 3 exhaust emission regulations, driving a single bearing, four-pole, three-phase alternator, with IP23 protection. The Standby Power kW rating for generator set is given with a 125 °C alternator winding temperature rise.

HIPOWER® Features and Benefits

FPT Diesel Engine: Long-life, heavy-duty, 4-cycle, direct injection engine for economy of operation and maximum reliability and durability. Capable of full rated load acceptance in one step.

Cooling: Radiator with belt driven pusher fan.

Air Filter: Heavy-duty replaceable element air-cleaner.

Alternator: Single bearing, rotating field, self-excited, self-ventilated, 12-wire dedicated, and 4-wire dedicated for single phase version, 60Hz brushless alternator, Class H insulation. Automatic voltage regulator (AVR) providing close voltage regulation and skVA starting capability for electric motor loads.

Certification: ISO 8528-5.

HIPOWER® Features and Benefits

Exhaust: Low noise, steel residential-type exhaust silencer.

Fuel Filtration: Standard and secondary water separator with visible level on fuel filters.

Digital Controls: Digital control panel with manual and automatic start and stop features. Many programmable automatic functions for local and remote controls with LED lights, tamper proof engine hour recorder.

Battle Mode: Battle Mode is a generator set mode that prevents the generator from shutting down during critical operation expect by a few shutdown faults.

Codes and Standards Compliances used where applicable













APPLICATION DATA

ENGINE SPECIFICATION	
Vanufacturer	FPT-Iveco
Model	C87TE3F
EPA certified	Tier 3
Crankshaft speed	1,800 rpm
Туре	Diesel, 4-stroke
Injection	Direct
Aspiration	Turbocharged aftercooled air/air
Number of Cylinders	6
Cylinder arrangement	In-line
Displacement CID (liters)	530.8 (8.7)
Bore and Stroke ins (mm)	4.6 × 5.3 (117 × 135)
Nominal power	375 hp
Cooling	Liquid
Governor	Electronic
Governor Regulation Class	ISO 8528 Part 1 Class G3
Frequency Regulation	Isochronous
Starting motor & alternator	24 volt
Compression ratio	16.5:1
Air cleaner type	Heavy Duty - Single Cartridge
Exhaust gas flow cu. ft./minute (cu.m. /minute)	863(22.7)
Max. Exhaust temp at full load degrees °F (°C)	1040(560)
Max. permissible back pressure - ins H2O (kPA)	40 (10)
COOLING SYSTEM	
Engine cooling air flow - cu. ft./min (cu. m/min)	13,772 (390)
Alternator cooling flow - cu. ft./min (cu. m/min)	830 (23.5)
Total cooling air flow (engine + alternator + combustion) - cu. ft./min (cu. m/min)	16,065(455)
Total cooling capacity - US gallons (liters)	12.6 (48)
Max. Operating Temperature °F (°C)	122 (50)
LUBRICATION SYSTEM	
Oil pan capacity - US gallons (liters)	6 (23)
Oil pan capacity with filter - US gallons (liters)	7.4 (28)
Oil cooler	Water - cooled
Recommended lubricating oil grade	SAE 10W30 - API (CF, CF-4, CI-4) - refer to owners manual
Oil consumption at full load	0.14% of fuel
Oil pressure – psi (kPA)	72.6 (500)
ENGINE ELECTRICAL SYSTEM	
Starting motor voltage	24 volt
Cold Cranking Amps - minimum	650 Amp
Battery charging Alternantor	90 Amp
Battery capacity	650 Amps
Dattory capacity	ooo Ampa

HIMOINSA POWER SYSTEMS, INC.

16600 S. Theden Street, Olathe, KS $\,$ 66062 Tel: 913 495 5557 $\,$ Fax: 913 495 5575 $\,$ www. hipowersystems.com















APPLICATION DATA

FUEL SYSTEM	
Recommended fuel	# 2 - ULSD
Fuel supply line, min. ID mm(in.)	9.5 (3/8")
Fuel return line,min. ID, mm (in.)	9.5 (3/8")
Max. lift, fuel pump, type, m (ft)	1(3)
Fuel filter	Secondary 5 Microns @ 98% Efficiency
FUEL COMPSUNTION	Standby Power Rating
100% load – US gallons/hour (liters/hour)	19.3 (73.1)
75% load - US gallons/hour (liters/hour)	15 (56.8)
50% load - US gallons/hour (liters/hour)	10 (37.8)
25% load - US gallons/hour (liters/hour)	5.2 (19.7)
ALTERNATOR SPECIFICATION	
Manufacturer	STAMFORD
Model	S4L1S-F4 - S4L1S-C4
Voltage	120/240V - 347/600
Alternator Type	Four pole, rotating field
Excitation System	Brushless.
Power factor	1.0/0.8
Number of leads	4 leads dedicated (Single phase) - 12-leads dedicated (600V)
Stator Pitch	2/3
Insulation	Class H
Windings – Temperature Rise	125/40° C
Enclosure (IEC-34-S)	IP23
Bearing	Single, sealed
Coupling	Flexible disc
Amortisseur windings	Full
Voltage regulation – no load to full load with AS480 AVR	± 1%
TIF	<50
Radio Frequency Emissions compliance	Meets requirements of most industrial and commercial applications
Line harmonics	5% maximum
STANDARD ACCESSORIES	
Radiator with pusher fan	Junction Load Box
DSE4510 Control Panel	Water Jacket Heater
Battery Switch	Battery Charger
Emergency Stop	•PMG
Battle Mode	•Air Filter

OPTI	ON	AL A	CCES	SSOR	IES

•Battery











CONTROL SYSTEMS STANDARD FEATURES - Generator Digital Control

DSE4520 MKII[®] Control Panel: Deepsea Auto Mains Failure digital controller with auto and manual start capability. Digital readout for: volts between each phase & neutral, volts between phases, amps per phase, frequency, kW and kVA power, power factor, kW hour with accumulation by day, month and year, fuel reserve, oil pressure, coolant temperature, battery volts and charging alternator volts, engine speed, hours running. Engine alarms for high coolant temperature, low oil pressure, emergency stop activated, battery charging failure, low coolant level, low fuel level, over-speed, under-speed and low battery volts.

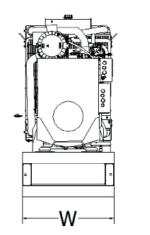
Engine alarms included: High coolant temperature, low oil pressure, low coolant level, unexpected shutdown, low fuel level, stop failure, low battery voltage, battery charging alternator failure, over-speed, under-speed, start failure and emergency stop. Support of engines with ECU (J1939, Modbus and other proprietary interfaces); alarm codes displayed in text form.

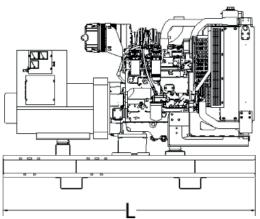


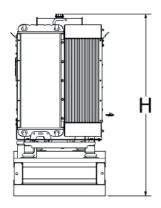
Alternator alarms included: Overload, unbalanced voltage, over voltage, under voltage, over frequency, under frequency, short circuit and reverse power.

DIMENSIONS, WEIGHTS & SOUND LEVELS

OPEN SET







CONFICURATION	Generator Data *					
CONFIGURATION	L = Length	W = Width	H = Height	Weight lbs	dBA	
Open Set	123"	48.2"	83.8"	TBD	TBD	

REV2





Codes and Standards Compliances used where applicable





